10 YEARS of Service

RURAL AREA **VETERINARY SERVICES**

[2003-2013]

402,507 **TREATMENTS PROVIDED**

HSVMA-RAVS field teams address a full range of animal health care issues.

ANIMALS 90,080 **TREATED**

47,842

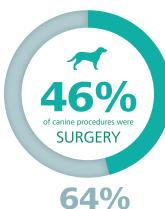
21,453 **CATS TREATED**

20,785 **EOUINE/OTHER SPECIES TREATED**

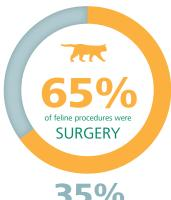






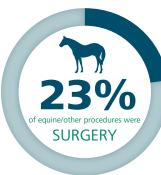


Medicine / Wellness



PERCENTAGE OF TREATMENTS THAT WERE SURGICAL VS. MEDICINE / WELLNESS

35% **Medicine / Wellness**



77% Medicine / Wellness

6,064 Volunteers ENGAGED

4,083 Veterinary Students

32 Tech Students •

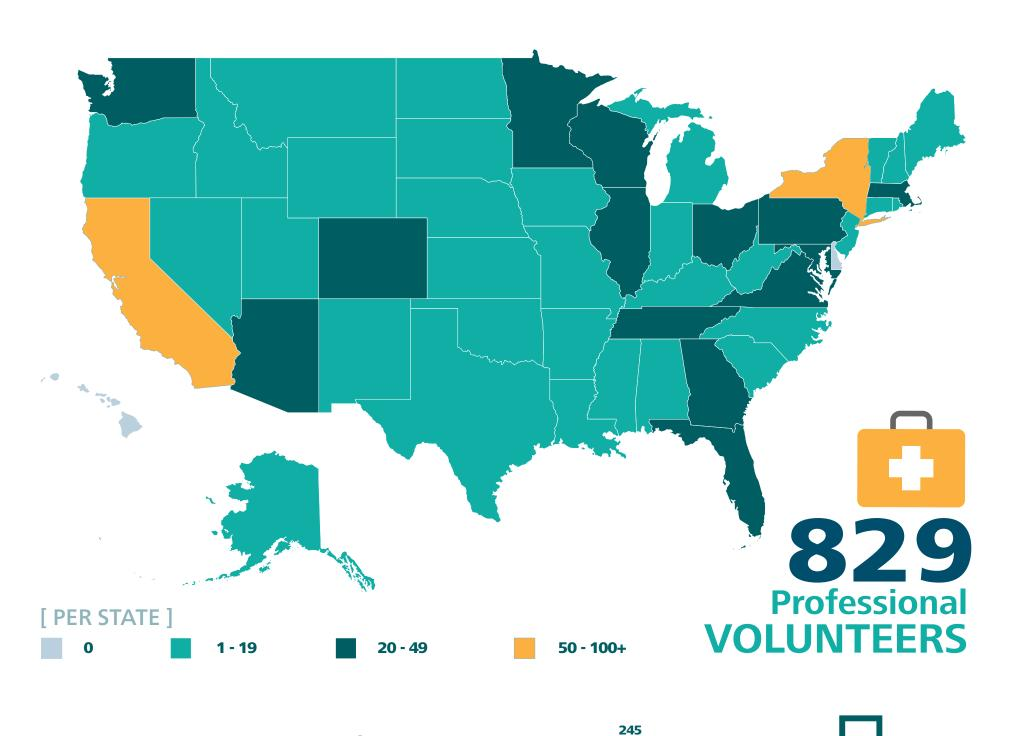
504 Technicians / Assistants

1,049 Veterinarians

396 Support Volunteers

= U.S./Canadian Volunteer \P = International Volunteer Each figure is representative of 25 volunteers. Visualization rounded to the nearest figure.

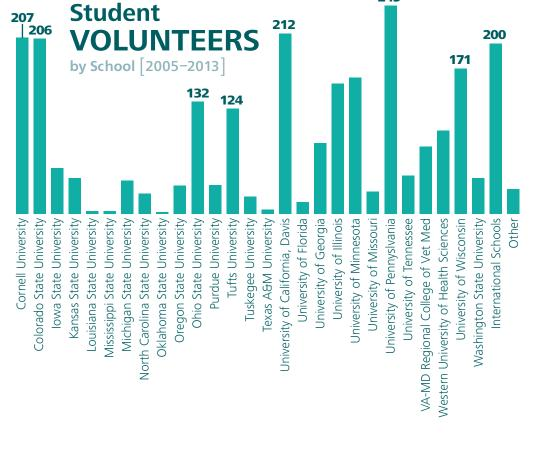
590.122 Volunteer **HOURS** Contributed 376,129 Student Hours Veterinary Student / Tech Student 178,999
Professional Hours Veterinarian / Technician / Assistant 34,544 Support Hours







More than





Atlantic Veterinary College (PEI)

Ontario Veterinary College (ON) Western College of Vet Med (SK)

EUROPE University College Dublin (Ireland)

University of Glasgow (Scotland) University of Cambridge (England) Royal Veterinary College (England) **CARIBBEAN**

Ross University (St Kitts)

St George's University (Grenada) St Mathew's University (Grand Cayman)

115 Communities SERVED in 19 Countries

BOLIVIA COSTA RICA DOMINICAN REPUBLIC **EASTER ISLAND**

ARMENIA

BIMINI

GUATEMALA INAGUA MEXICO NICARAGUA

EL SALVADOR

ETHIOPIA

PERU SRI LANKA THAILAND YAP

PARAGUAY

PALAU

